

· Forged brass construction • Valve cartridge 18.30.893

· Reversible cartridge • 5.6 GPM @ 45 PSI

· Adjustable hot limit safety stop

· Includes showerhead, arm, and flange

FEATURES:

Specifications

Series 720

Pressure Balance Shower Set

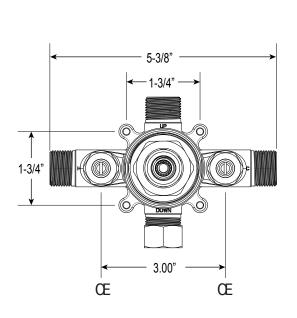
1.007564

16 pt.

(1.007564T - Trim Only)

Mallorca Handle

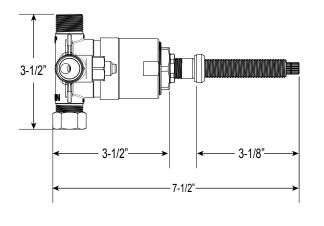
· Certified to meet or exceed the following codes and standards: ASME A112.18.1/CSAB 125.1-2012



FRONT VIEW

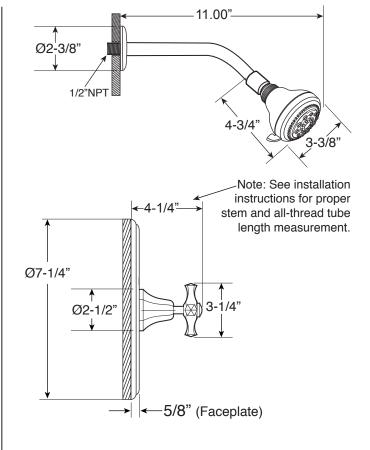
*Note: Stem and all-thread tube will be sent with handle trim.

SIDE VIEW



Current valve in use: Circa 4/2014 - present Contact Customer Service for Older Versions

For additional information on cartridges or extension kits, see 'Rough Valving' section in current catalog.



Note: Measurements are subject to change. No responsibility is assumed for use of superseded or voided pages.