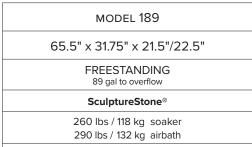




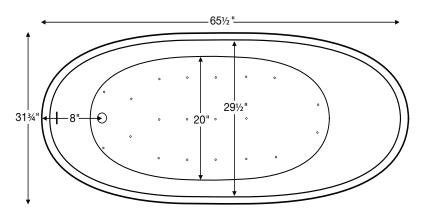
Features an integrated overflow.

Lydia

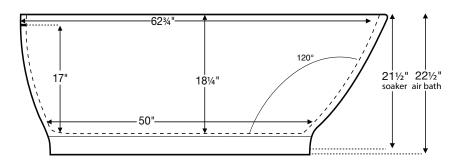


May also be undermounted. Must specify on order. Not recommended as a tub / shower combination.

Filling this tub to the maximum may require an above average size or dedicated water heater.



Shown above as an Air Bath.



ELECTRICAL COMPONENTS & SPECIFICATIONS Required Electrical Service - 110 Volt

Components Included	GFCI
neated blower	1-15 amp

Electrical requirements may change with the addition of optional therapy components. See specific option details or installation information. CSA Certified C/US; ANSI Z124.1 and ANSI 112.19.7 and ANSI 112.19.7

See the Installation & Operation Manual for more details. MTI's Customer Service: Monday-Friday 8am-6pm EST **800-783-8827** or service@mtibaths.com

- Before discarding tub crate, check for accessories that may be packaged inside.
 All product measurements are +1/2".
 Specifications and configurations are subject to change without notice.
 Measurements herein supersede all others published prior to publication date below.

IMPORTANT ORDERING & INSTALLATION INFORMATION

- Before ordering or installing, please consider future access to equipment.
- Includes an integrated overflow with toe tap drain in chrome finish. May be specified without an overflow (see local codes before ordering without an overflow).
- · Air baths require job site preparation for remote installation of the blower and required check valve. Check valve must be installed higher than the rim of the tub.
- · Waterproof remote control included with air bath. Keypad shipped loose may be remote mounted on nearby surface/wall.
- · Faucet valves cannot be mounted on this tub model.



For more information on options and accessories go to SculptureStone® Tubs Options on mtibaths.com

Lydia MODEL #: 189 65.5" x 31.75" x 21.5"/22.5"

- Blower & required check valve for airbath must be remote mounted.
- Check valve must be installed higher than the rim of the tub.
- See the Installation & Operation Manual for more details.

Hydrotherapy	Package Contents	Part #	MSRP
Soaker	Soaking bath - no jets. Includes an integrated slotted overflow with a toe-tap drain kit.	S189	\$8,175
Air Bath	20 air jets, heated air blower, keypad, waterproof remote control, integrated slotted overflow with a toe-tap drain kit.	AST189	\$13,295

Options Must be ordered at time of purchase

Quick Ship (QSPRI2) \$1,025 reduces lead time

Please call for availability

Standard Color White, matte finish

Biscuit Color Upgrade (SSBI) \$310 matte finish

Additional material colors available for projects only. Please call MTI.

Hand-Polished Deep Gloss Finish (SSGLOSS) \$1,085 upcharge

For white or biscuit

Exterior Color \$1,760 (SSCOLTG) Gloss Finish (SSCOLTM) Matte Finish

Must specify color code:

Sapphire Blue (SB), Blue Lagoon (BL), Terracotta (TC),

Onyx (OX), Stratus Gray (TG), Stormgray (SG)

Adds 20 business days to standard lead time

Accessories

Teak Bath Mat (TKMAT3018) \$815 Measures 30" x 17.5" x 1"

Custom sizes also available. Contact MTI for details.

Floor-Mounted High-Flow Tub Filler

Contemporary

Chrome (FILLC) \$1,480

Brushed Nickel (FILLBN) \$1,710

SculptureStone® Tub Tray

Without Stemware Holder (SSTRAY1) \$340

With Stemware Holder (SSTRAY2) \$450

Color and finish will come matched with tub

Teak Tub Trav

Slatted (TK-TRAY1) \$500 Solid (TK-TRAY2) \$570

Order with tub for best fit

Boutique Accessories

Packaging / Handling Fee Applies

SculptureStone® Bathroom Table (TABLE) \$825 matte finish

+\$410 gloss finish upcharge (SSGLOSSSNK)

Order with tub for best color match

SculptureStone® Standard Faucet Stand

Small - 3-hole capacity Large - 5-hole capacity 141/4" w x 201/2" h 22" w x 211/2" h

Matte (STAND) \$725 Matte (STANDL) \$855

+\$410 gloss finish upcharge (SSGLOSSSNK)

SculptureStone® Premium Faucet Stand

15" w x 39" h 10" w x 39" h

Matte (SSFSR3915MT) \$2,365 Matte (SSFSR3910MT) \$2,135 Gloss (SSFSR3915GL) \$2,720 Gloss (SSFSR3910GL) \$2,525

20" w x 23" h 15" w x 23" h

Matte (SSFSR2320MT) \$1,930 Matte (SSFSR2315MT) **\$1,825**

Gloss (SSFSR2320GL) \$2,315 Gloss (SSFSR2315GL) \$2,180

SculptureStone® Premium Component Stand

20" I x 22.5" h

Matte (SSPX1MT) **\$2,000**

Gloss (SSPX1GL) \$2,640

Compatible with select tub models. Go to www.mtibaths.com

Drains & Overflow Kits Must be ordered at time of purchase

Toe Tap Drain Cover Finishes

PVC drain - Chrome included

- +\$50 upcharge Br. Nickel (WIOBN), Pol. Nickel (WIOPN)
- +\$85 upcharge Matte Black (WIOMB)
- +\$105 upcharge Oil-Rubbed Bronze⁺ (WIOOR)
- +\$640 upcharge Special Finish* (WIOSF)

Send finish sample to MTI Baths for best match.

Toe Tap SculptureStone® Drain Cover Finishes

Upgrade is in lieu of standard chrome to tap drain cover. White only

- +\$90 upcharge Matte Finish (SSWIOMT)
- +\$110 upcharge Gloss Finish (SSWIOGL)

Brass Tailpiece (WIOBS) \$85 in addition to finish charge listed above

Quick Drain Kit (WOQ) \$460

Allow 2-4 weeks lead time for Special Finishes. Send sample for best match.



[†] MTI has selected an oil-rubbed bronze finish that is compatible with Delta and many other manufacturers. To ensure best match, order as a Special Finish and submit a sample CSA # MTCT-189