

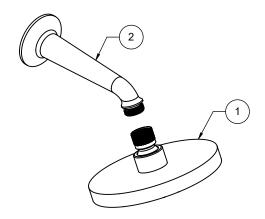
Rincon Bay™

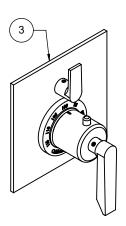
StyleTherm® 1/2" Thermostatic Shower System

KT01-45.FR

"ZZ" denotes finish, "FR" denotes flow rate

Item	Model	Description	Links
1	SH-083.FR-ZZ	5-5/8" Multi-Function Showerhead	Specification Sheet
2	SH-01.6-ZZ	One Piece 6" Shower Arm & Flange	Specification Sheet
3	TO-THF1L-45-ZZ	StyleTherm® Trim Only with Single Volume Control	Specification Sheet







<u>SHOWERHEAD</u>

5-5/8" MULTI-FUNCTION CONTEMPORARY

Features

- 1/2" FIP inlet
- 3 function: rain, air & massage
- Self-cleaning rubber jets Solid brass pivot ball & body
- 5-5/8" diameter, gray face Available in 28 finishes including 13 PVD finishes
- Replace .FR with desired max flow rate: SH-083.25 for 2.5 gpm SH-083.20 for 2.0 gpm SH-083.18 for 1.8 gpm

Codes/Standards

Product meets or exceeds the following:

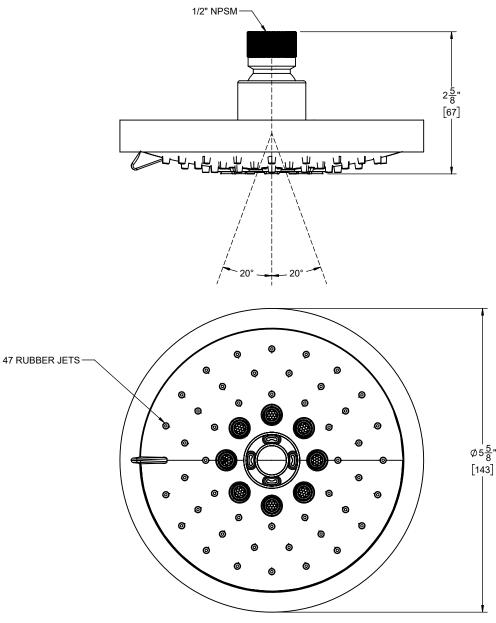
- ASME A112.18.1/CSA B125.1
- CEC (1.8 gpm) DOE (2.5, 2.0, & 1.8 gpm) Commonwealth of MA
- EPA WaterSense Showerhead (2.0 gpm)



SH-083.25 SH-083.20 SH-083.18







DIMENSIONS SHOWN TO NEAREST 1/16" [DIMENSIONS SHOWN TO NEAREST 1MM]

One Piece 6" Shower Arm & Flange

Features

- Available in 28 finishes including 13 PVD finishes
- All brass construction



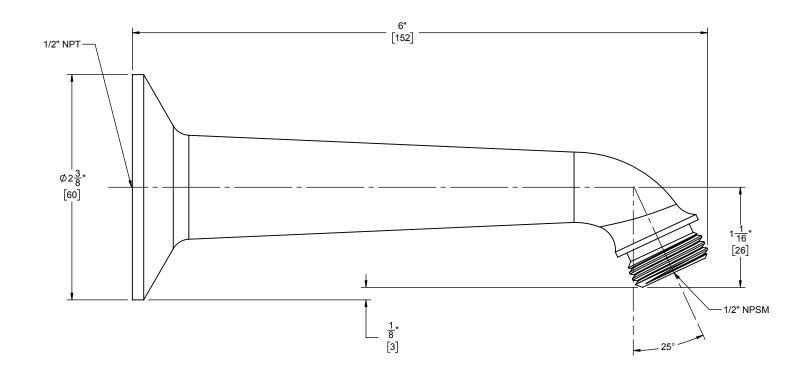
Codes/Standards

Product meets or exceeds the following:

ASME A112.18.1/CSA B125.1



SH-01.6





Rincon Bay

TO-THF1L-45

TO-THF1L-45X

STYLETHERM TRIM ONLY W/ SINGLE VOLUME CONTROL

Features

- 100°F safety stop button with manual override 5-1/4" square faceplate; flat profile
- Engraved brass temperature ring Single integral volume control All brass construction

- Over 30 finishes including 15 PVD finishes

Codes/Standards ApplicableProduct meets or exceeds the following:

- ASME A112.18.1/CSA B125.1
- ASSE 1016
- ADA compliant (with lever handles)



TO-THF1L-45 SHOWN



