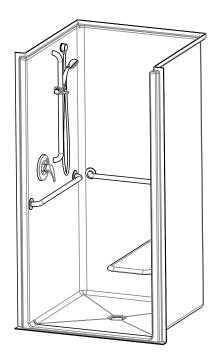
Interior:  $36 \times 36 \times 75$ Exterior:  $43 \frac{1}{2} \times 38 \times 77$ 

The 13636BFRFMA transfer shower features innovative installation design, including an engineered leveled base and improved front threshold. A true time and money saver, our pre-leveled base lets you install directly on a **level** floor. And its front threshold is engineered to keep a constant level without the use of brackets during installation.



## AQUATIC ADVANTAGE

- Private fleet
- Centralized customer service
- Field support

#### **COLOR & TRIM OPTIONS**

Stock	Upgraded
White	Almond
	Biscuit
	Bone

<sup>\*\*</sup>Additional custom colors available. (Contact Customer Service)

## **FEATURES**

- Massachusetts only
- Pre-leveled base
- AcrylX<sup>™</sup> applied acrylic surface
- 3/4" skirt
- No threshold
- Barrier free when properly installed
- Smooth wall
- Center drain
- Lifetime limited warranty (30 year commercial)

## **OPTIONS**

- RH or LH fixture wall
- Grab bars
- Fold-up seat
- Hand-held shower assembly with slide bar
- Pressure balancing mixing valve
- Soap dish
- Curtain rod and/ or shower curtain

# CODE COMPLIANCE

- 521-CMR
  - \*\*Code compliant when fully equipped and installed according to guidelines.



Aquatic products may be specified as Lasco Bathware.



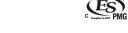


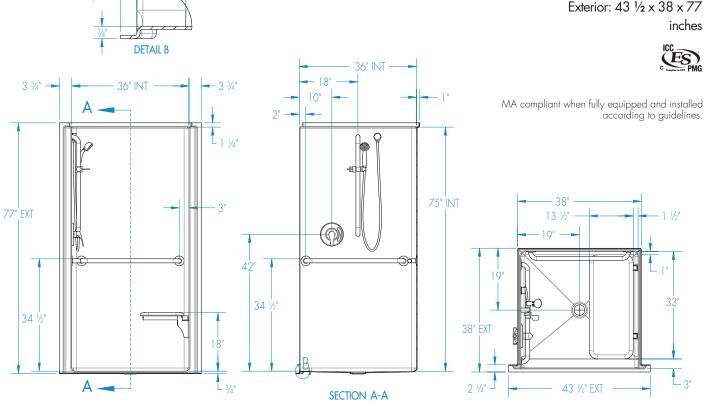
## Aquatic products may be specified as Lasco Bathware.

# 13636BFRFMA

Interior: 36 x 36 x 75 Exterior: 43 ½ x 38 x 77







**FEATURES** Dimensional Tolerance ± %". Dimensions needed for site preparation should be measured from the unit. Aquatic assumes no responsibility for preparatory work.

Type and Model #	Material	Wall Finish	Pieces	Drain	Dam/Skirt Height	Net Wt.	Pkg. Wt.
Shower #13636BFRFMA	AcrylX™	Smooth	1	Center	3/4" skirt, no interior threshold	172	182

#### **DIMENSIONS**

Specifications	inches		
Width: Overall / Net	43 ½ / 36		
Depth: Overall / Net	38 / 36		
Height: Overall / Net	77 / 75		
Enclosure Opening:	36		
Skirt Height:	3⁄4		
Drain Rough-In (from Back Wall)	19		
Drain Rough-In (from Side Wall)	19		

### FRAMING DIMENSIONS inches

Туре	<b>D</b> Depth	<b>W</b> Width	H Height	А	В	С
Alcove	35 <b>¾</b>	38 ½	-	Box Out	19	19

